

# Creek Ledgestone Premium



Bucks County Gray Creek Ledgestone

### Make a Lasting First Impression.

Creek Ledgestone Premium composite cladding is meticulously crafted using real stone as a template, incorporating textural and visual cues, resulting in an incredibly realistic replica of the beauty of natural stone.

Our lifelike stone textures create the utmost realism, while our Proprietary Coating System enhances longevity and brilliance. We combine this unmatched realism with both ease of installation and an unparalleled price point, allowing you to realize the classic, stately and timeless appeal of stone at a fraction of the cost.

Authentic Beauty - Meticulously crafted from natural stone pieces to mimic the variation and texture of real stone.

Affordable - The elegant beauty of natural stone at a fraction of the cost.

Faster Installations - Designed from the ground up for ease of installation.

Tactile Realism - Proprietary Texturing Process.

Limited Lifetime Warranty - Like our products, it's one of the best in the industry.













Beauty

*Durability* 

**Affordability** 

## Creek Ledgestone Premium

#### **Panel and Corner Dimensions**

#### **Panel**

Dimensions:

45 <sup>3</sup>/<sub>4</sub>" w x 19 <sup>1</sup>/<sub>4</sub>" h (1162 x 489 mm) Overall Exposed 40 <sup>1</sup>/<sub>4</sub>" w x 18" h (1022 x 457 mm) Material Mineral filled polypropylene composite

Pieces per carton

Approx. sq. ft. per carton 50 ft<sup>2</sup> (4.6 m<sup>2</sup>) Carton weight 48 lbs. (21.8 kg)

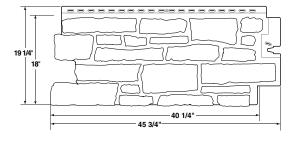
Carton Size 47.25" x 20.25" x 10.75" (1200 x 515 x 273 mm)

Cubic ft. per carton 5.95 ft<sup>3</sup> (0.17 m<sup>3</sup>)

Cartons per pallet Squares per pallet

Pallet dimensions 48"L x 43"W x 81"H (1220 x 1092 x 2058 mm)

820 lbs. (373.0 kg)



#### Corner

Dimensions:

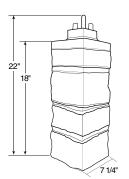
Pallet weight

 $7^{1}/_{4}$ " X  $7^{1}/_{4}$ " X 22"h (184 x 184 x 559 mm) Overall 7 <sup>1</sup>/<sub>4</sub>" X 7 <sup>1</sup>/<sub>4</sub>" X 18"h (184 x 184 x 457 mm) Exposed Material Mineral filled polypropylene composite

Approx. Ln. ft. per carton 7 ½ lin. ft. (2.3 m) Carton weight 8 lbs. (3.7 kg)

Carton Size 23" x 17 <sup>1</sup>/<sub>4</sub>" x 8 <sup>3</sup>/<sub>4</sub>" (584 x 438 x 222 mm)

Cubic ft. per carton 2 ft<sup>3</sup> (0.06 m<sup>3</sup>)



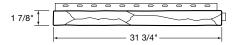
#### Premium LedgeTrim

Pieces per carton

31  $^{3}/_{4}$ "w x 1  $^{7}/_{8}$ "h x 1  $^{3}/_{4}$ "d (806 x 48 x 45 mm) Dimensions: Material Mineral filled polypropylene composite

Approx. Ln. ft. per carton 26.45 lin. ft. (8.06 m) Pieces per carton 10 Carton weight 10 lbs. (4.5 kg)

 $0.7 \text{ ft}^3 (0.02 \text{ m}^3)$ Cubic ft. per carton



### **Coordinating Accessories**

#### J-Channel 11/8" Opening

Coverage per carton Material

Length

Pieces per carton Carton weight

Finish

300 lin. ft. (91,44 m) Polyvinyl Chloride (PVC)

12'6" (3,81 m)

33 lbs. (15.0 kg)

Matte

#### Universal **Starter Strip**

Coverage per carton Material Length

Pieces per carton Carton weight



250 lin. ft. (76.2 m) Galvanized steel

10' (3.1 m)

39 lbs. (17.69 kg)

#### Universal **Corner Starter Clip**

Pieces per carton

Material Use With



5 pieces provided in each carton of corners Mineral filled polypropylene Creek Ledgestone Corners

Authentic Exteriors for Life®

